

# FRUIT JUICE PROCESSING

## Introduction

A wide range of drinks can be made using extracted fruit juice or fruit pulp as the base material. Many are drunk as a pure juice without the addition of any other ingredients, but some are diluted with sugar syrup. The types of drink made from fruit can be separated into two basic types;

- those that are drunk straight after opening
- those that are used little by little from bottles which are stored between use.

The former groups should not require any preservative if they are processed and packaged properly. However, the latter group must contain a certain amount of permitted preservatives to have a long shelf-life after opening. The different types of drink are classified according to the following criteria:

Туре	Description
Juices	Pure fruit juice with nothing added
Nectars	Normally contain 30% fruit solids and are drunk immediately after opening
Squashes	Normally contain at least 25% fruit pulp mixed with sugar syrup. They are diluted to taste with water and may contain preservatives
Cordials	Are crystal-clear squashes
Syrups	Are concentrated clear juices. They normally have a high sugar content

Each of the above products is preserved by a combination of natural acidity, pasteurisation and packaging in sealed containers. Some drinks (syrups and squashes) also contain a high concentration of sugar which helps to preserve them.

## **Equipment required**

Peeler Measuring cylinder
Knives (stainless steel) Capping machine
Cutting boards Wooden spoons
Juice extractor Plastic funnels
Thermometer Plastic buckets
Analytical balance Strainers

Stainless steel saucepan

10kg scales

Cleaning equipment (brushes, scourers, cloths, hosepipes etc) 2 gas cylinders, 2- or 3- ring burners.

Building with large preparation table, smaller table for gas burners, shelves for products, sink, draining board, taps, cupboard for labels and dry ingredients.

The total capital for equipment and furnishings is likely to be £500-800 (\$US900-1440), working capital for fruit purchase, packaging and other materials is likely to be around £600 (\$US1080).

The cost of a building is not included, but it should have the following features:

- Sloping concrete floor and proper drainage for washing down each day
- A potable water supply
- Preferably electricity
- Screened windows and doors to reduce insects
- No horizontal ledges, window sills, or rafters where dust, insects and bird droppings can collect.

Practical Action, The Schumacher Centre for Technology & Development
Bourton Hall, Bourton-on-Dunsmore, Rugby, Warwickshire CV23 9QZ, UK
Tel: +44 (0)1926 634400 Fax: +44 (0)1926 634401 E-mail: Infoserv@practicalaction.org.uk Web: www.practicalaction.org



This technical brief outlines the basics of fruit juice processing. It does not give specific details or recipes for individual fruits. These can be found in the individual technical briefs (lime cordial, mixed fruit juice manufacture, passion fruit juice).

## **Method of production**

For all the fruit based beverages, the first stage is the extraction of juice or pulp from the fruit. The following are the key manufacturing stages:

Selection and preparation of raw material Juice extraction
Filtration (optional)
Batch preparation
Pasteurisation
Filling and bottling.

Any fruit can be used to make fruit juice, but the most common ones include pineapple, orange, grapefruit, mango and passion fruit. Some juices, such as guava juice, are not filtered after extraction and are sold as fruit nectars.

## Preparation of raw material

Select mature, undamaged fruits. Any fruits that are mouldy or under-ripe should be sorted and removed. Wash the fruit in clean water. It may be necessary to chlorinate the water by adding 1 tablespoon of bleach to 5 litres of water. Peel the fruit and remove stones or seeds. If necessary, chop the fruit into pieces that will fit into the liquidiser or pulper. Remember that at this stage, you are exposing the clean flesh of the fruit to the external environment. Make sure that the utensils are clean. Do not leave the cut surfaces exposed to the air for long periods of time or they may start to turn brown and this will discolour the juice. The fruit pieces can be placed in water that contains lemon juice (250ml lemon juice per litre of water) to stop them browning.

## Juice extraction

There are several methods to extract juice depending on the type of fruit you use. For citrus fruits which are naturally juicy, the best option is to use a hand presser (see figure 1) or a revolving citrus 'rose'. Some fruits such as melon and papaya are steamed to release the juice. Apples are pressed and fruits such as mango, guava, soursop, pineapple, strawberry must be pulped to extract the juice. The fruit pieces are pushed through a perforated metal plate that crushes and turns them into a pulp. Some fruits can be pulped in a liquidiser and then filtered to remove the fruit pieces. There is a range of equipment available that varies in size and in the type of power supply (some are manual while the larger ones require electricity). For the small scale processor, the Mouli Legume or a hand-powered pulper/sieve which force the fruit pulp down through interchangeable metal strainers (figures 2 and 3) is sufficient.

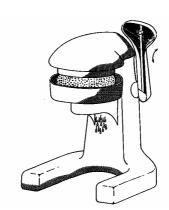
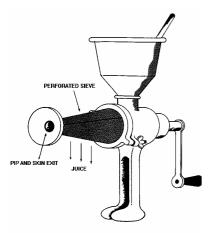


Figure 1: Hand presser

At slightly higher production levels, it is necessary to use a power source to achieve a higher throughput of juice. The multi-purpose Kenwood Chef food mixer, is strongly recommended. This has a pulping attachment that is similar to the Mouli Legume and it can also be used for other operations such as liquidising and mixing.








Figure 3: Hand powered pulper

Figure 2: Hand powered pulper

For large-scale production, an industrial pulper-sieving machine is necessary. This also acts by forcing the fruit pulp through a fine cylindrical mesh. However, these cost in excess of £2,500.

## **Filtering**

To make a clear juice, the extracted juice or pulp is filtered through a muslin cloth or a stainless steel filter. Some of the larger filter presses have a filter included. Although juice is naturally cloudy, some consumers prefer a clear product. It may be necessary to use pectic enzymes to break down the pectin and to help clear the juice. Pectic enzymes may be difficult to find and expensive and therefore should only be used if really necessary and readily available.

## **Batch preparation**

When the juice or pulp has been collected, it is necessary to prepare the batch according to the chosen recipe. This is very much a matter of choice and judgement, and must be done carefully to suit local tastes. Juices are sold either pure or sweetened. Fruit squashes would normally contain about 25% fruit material mixed with a sugar syrup to give a final sugar concentration of about 40%. Squashes are diluted with water prior to use and, as the bottle is opened, partly used and then stored, it is necessary to add a preservative (for example 800ppm sodium benzoate).

Another popular product is fruit nectar, which is a sweet mixture of fruit pulp, sugar and water which is consumed on a 'one shot' basis. Essentially, these consist of a 30% mix of fruit pulp and sugar syrup to give a final sugar level of about 12-14%.

All fruits contain sugar, usually around 8-10%. The actual levels vary from fruit to fruit and with the stage of ripeness of the fruit. They also vary within the same fruit grown in different parts of the world. The addition of sugar to the fruit pulp to achieve the recommended levels for preservation must take into account the amount of sugar already present in the juice. It is important to achieve the minimum level that will prevent the growth of bacteria, however, once that level has been achieved, it is possible to add more if the consumers require a sweeter product. The amount of sugar added in practice is usually decided by what the purchasers actually want. The Pearson Square is a useful tool to use to help with batch formulation (see the appendix) and to calculate the amount of sugar to be added for preservation.

In all cases, sugar should be added to the fruit juice as a sugar syrup. The syrup should be filtered through a muslin cloth prior to mixing to remove particles of dirt which are always



present. This gives a clearer, higher quality product.

## **Pasteurisation**

All the products mentioned above need to be pasteurised at 80-95 °C for 1-10 minutes prior to hot-filling into bottles. At the simplest level, this may be carried out in a stainless steel, enamelled or aluminium saucepan over a gas flame, but this can result in localised overheating at the base of the pan, with consequent flavour changes.

Care is needed when producing pineapple juice due to a heat resistant enzyme in the juice. The enzyme damages skin after prolonged contact and workers should therefore wear gloves to protect their hands. The juice must be heated to a higher temperature for a longer time to destroy the enzyme (eg boiling for 20 minutes).

It is best to use stainless steel pans to heat fruit juice as the acidity of the juice can react with aluminium in aluminium pans during prolonged heating. However, large stainless steel pans are very expensive and may not be affordable by the small scale processors. To get round this problem, it is possible to use a large aluminium pan to boil the sugar syrup. The boiling syrup can then be added to a given amount of fruit juice in a small stainless steel pan. This increases the temperature of the juice to 60-70 °C. The juice/syrup mixture is then quickly heated to pasteurising temperature.

Another option is to pasteurise the juices once they have been bottled. The bottles are placed in a hot water bath which is heated to 80 °C. The bottles are held in the hot water for

the given amount of time until the contents reach the desired temperature. The length of time required in the water bath depends on the size and volume of the bottles (see table 1). A thermometer should be placed in one of the bottles, which is used as a test bottle per batch, to monitor the temperature and to ensure that the correct temperature has been reached. This method of pasteurisation has benefits but also has problems.

Bottle size (litres)	Pasteurisation time at 80°C (minutes)
0.33	10
0.5	15
0.75	20

Table 1: Pasteurisation times at 80 ℃ for different bottle sizes

Benefits	Problems
Juice is pasteurised within the bottle so the chance for re-contamination of the juice is reduced	Difficult to ensure the internal temperature of the bottles reaches the desired pasteurising temperature
No need for large stainless steel pans for pasteurisation	Require glass bottles for pasteurising

Table 2: The pros and cons of pasteurising within after bottling

The next industrial jump in pasteurisation is an expensive option that involves the purchase of a double-jacketed steam kettle in stainless steel and a small boiler. The total cost is likely to be in the region of £5-10,000, which is only viable for larger scale operations.

## Filling and bottling

In all cases, the products should be hot-filled into clean, sterilised bottles. A stainless steel bucket, drilled to accept a small outlet tap, is a very effective bottle filler. The output can be doubled quite simply by fitting a second tap on the other side of the bucket. This system has been used to produce 500-600 bottles of fruit juice per day in the West Indies.

After filling hot, the bottles are capped and laid on their sides to cool prior to labelling.



## **Quality control**

The freshness and quality of the expressed fruit juice is central to the quality of the final product. As soon as the juice is expressed from the fruit it starts to deteriorate, both as a result of chemical activity (enzyme action) and bacterial spoilage. It is important to move from the juice extraction stage to pasteurisation as quickly as possible to minimise any spoilage.

Extracted fruit juice that is left to stand for long periods in the heat will start to ferment and may start to discolour due to enzyme activity. The juice should be stored in a refrigerator (if one is available) or in a cool place and away from the direct sunlight. It should be collected into a clean, sterile container (food grade plastic buckets is the best option) and covered to keep out dirt, dust and insects. For the best quality product ,it is essential to work quickly between the extraction of the juice and the bottling stage. The longer the juice is out of the bottles, the more chance there is of contamination.

As in all food processing enterprises it is necessary to ensure that the fruit products are correctly formulated and priced to meet the customer's requirements, and that production costs are minimised to ensure that a profit is made. The quality of each day's production should be monitored and controlled to ensure that every bottle of juice has the correct keeping and drinking qualities. In particular the following points should be observed:

- Only fresh, fully ripe fruit should be used; mouldy or insect damaged fruit should be thrown away. All unwanted parts (dirt, skins, stones etc) should be removed.
- All equipment, surfaces and floors should be thoroughly cleaned after each day's production.
- Water quality is critical. If in doubt use boiled water or add one tablespoon of bleach to 5 litres of water to sterilise it. If water is cloudy, a water filter should be used.
- Pay particular attention to the quality of re-usable bottles, check for cracks, chips etc and wash thoroughly before using. Always use new caps or lids.
- The concentration of preservative should be carefully controlled for correct preservation of squashes and cordials, and may be subject to local laws. Check first and use accurate scales to measure the preservative.
- The temperature and time of heating are critical for achieving both the correct shelf life of the drink and retaining a good colour and flavour. A thermometer and clock are therefore needed.
- The correct weight should be filled into the bottles each time.

These factors are important because a customer will stop buying the products if the quality varies with each purchase.

## The use of chemical preservatives in fruit juices and fruit drinks

As the name suggests, pure fruit juice is solely the extracted juice of fruit and should not have any preservative, or any other ingredients (such as sugar) added.

Fruit drinks that are not consumed in one go can have preservatives added to help prolong the shelf life once they have been opened.

There are several chemical preservatives that can be added to fruit juices. Processors need to check with local authorities or standards agencies to find the maximum permitted levels.

Compound	Comments	Commonly used levels
Sulphites and sulphur dioxide	Sulphur dioxide gas and the sodium or potassium salts of sulphite, bisulphite or metabisulphite are the most commonly used forms. Sulphurous acid inhibits yeasts,	0.005-0.2%



	moulds and bacteria. Sulphur dioxide is mainly used to preserve the colour of fruits during drying.	
Sorbic acid	Sorbic acid and sodium and potassium sorbate are widely used to inhibit the growth of moulds and yeasts. The activity of sorbic acid increases as the pH decreases. Sorbic acid and its salts are practically tasteless and odourless in foods when used at levels less than 0.3%.	0.05-0.2
Benzoic acid	Benzoic acid, in the form of sodium benzoate is a widely used preservative. It occurs naturally in cranberries, cinnamon and cloves and is well suited for used in acid foods. It is often used in combination with sorbic acid at levels from 0.05-0.1% by weight.	0.03-0.2%
Citric acid	Citric acid is the main acid found naturally in citrus fruits. It is widely used in carbonated beverages and as an acidifier of foods. It is a less effective anti-microbial agent than other acids.	No limit

Table 3: Permitted preservatives used in fruit juices and beverages.



## **Equipment suppliers**

Note: This is a selective list of suppliers and does not imply endorsement by Practical Action.

## Juice extractors and pulpers

A variety of juice extractors and pulpers is available from a wide range of suppliers. They are available in different capacities and either manual or powered (either electric of diesel).

#### **Kenwood Limited**

New Lane Havant Hampshire PO9 2NH United Kingdom

Tel: +44 (0) 23 9247 6000 Fax: +44 (0) 23 9239 2400

Website: http://www.kenwood.co.uk

## Alvan Blanch

Chelworth Malmesbury Wiltshire, SN16 9SG United Kingdom

Tel: +44 (0) 666 577333 Fax: +44 (0) 666 577339 E-mail: <u>info@alvanblanch.co.uk</u> Website: http://www.alvanblanch.co.uk

## Lehman Hardware and Appliances Inc.

P.O. Box 41 Kidron Ohio 44636 USA

Tel orders: +1 877 438 5346 Tel enquiries: +1 888 438 5346 E-mail: info@lehmans.com Website: http://www.lehmans.com

## **Robot Coupe**

12 Avenue Cal Leclerc BP 134 71303 Montceau-les-Mines France

Tel: +33 3 85 58 80 80

# DISEG (Diseno Industrial y Servicios Generales)

Av Jose Carlos Mariategui 1256 Villa Maria del Triunfo Lima Peru

Tel: +51 14 283 1417

#### Servifabri SA

JR Alberto Aberd No. 400 Urb Miguel Grau (ex Pinote) San Martin de Porres Lima

Peru

Tel: +51 14 481 1967

## **Bajaj Machine Private Limited**

7/20, 7/27, Jai Lakshmi Industrial Estate, Side-IV Sahibabad Industrial Area Ghaziabad-201301 U.P

India

Tel: +91 120 22775119/22775137

Fax: +91 120 22775137

Website: www.indiamart.com/bajajmachine

## **Buhler (India) Pvt Ltd**

13-D, KAIDB Industrial Area, Attibele Bangalore Karnataka 562107

Tel: +91 80- 27820000 Fax: +91 80-7820001

Website: www.buhlergroup.com

#### **Delhi Industries**

4 Paharganj Lane, New Delhi 110055

India

India

Tel: +91 11 2529720, 27525200, 27536888

Fax: +91 11 25791291

## **Do-All-Engineering Industries**

87/12, Industrial Suburb, Yeshawanthpur Bangalore Karnataka 560022

India

Tel: +91 80 23345754, 23372298

Fax: +91 80 23346138

#### **Eastend Engineering Company**

173/1 Gopal Lal Thakur Road Calcutta 700 035 India

Tel: +91 33 2553 6397

## **Florachem**

Flat No. 1119, Hemkunt Chambers, 89, Nehru Place New Delhi 110019 India

Tel: +91 11 25589502

## **Gardners Corporation**

158 Golf Links New Delhi 110003 India

Tel: +91 11 2334 4287/2336 3640

Fax: +91 11 2371 7179





**Practical Action** Fruit juice processing

#### **Food Packs Indiana**

Thrikkariyoor, Kothamangalam, Ernakulam Kerala 686692 India

Tel: +91 485-2522134, 2523610

#### **Geeta Food Engineering**

Plot No C-7/1 TTC Area Pawana MIDC Thane Belapur Road BehindDavita Chemicals Ltd Navi Mumbai 400 705 India

Tel: +91 22 2782 6626/2766 2098

Fax: +91 22 2782 6337

#### **Narangs Corporation**

P-25 Connaught Place New Delhi 110001

India

Tel: +91 11 2336 3547 Fax: +91 11 2374 6705

## **Praj Industries Ltd**

Praj House Bavdhan Pune, Maharashtra 411021

Tel: +91 20-22951511, 22952214 Fax: +91 20-22951511 / 22952214

Website: www.praj.net

## **Techno Equipments**

Saraswati Sadan 1st Floor, 31 Parekh Street Mumbai 400004 India

Tel: +91 22 2385 1258

## Kundasala Engineers

Digana Road Kundasala Kandy Sri Lanka

Tel: +94 8 420482

#### **Udaya Industries**

Uda Aludeniya, Welligalla Gampola Sri Lanka Tel: +94 8 388586

Fax: +94 8 388909

## Mark Industries (Pvt) Ltd

348/1 Dilu Road Mokbazar Dhaka 1000 Bangladesh

Tel: +880 2 9331778/835629/835578

Fax: +880 2 842048

Email: markind@citechco.net



## For pasteurisation

Boiling pans should be made of aluminium, enamelled metal or stainless steel. For larger quantities it is necessary to buy equipment which does not cause burning or sticking of the product to the bottom of the pan.

Stainless steel steam jacketed kettles, which are double walled pans are suitable for pasteurising juice and are available in a range of sizes (from 5 to 500litres). Tubular heat exchangers are also suitable for pasteurisation, but are more expensive.

## **Gardners Corporation**

India (See above)

## **HRS Process Systems Pvt Ltd**

Asia Division, Praj House, Bavdhan, Pune Maharashtra 411021 India

Tel: +91 20- 22951511 Fax: +91 20- 22951718 Website: www.hrsasia.co.in

## **Raylons Metal Works**

Kondivita Lane J. B. Nagar Post Office Post Box No. 17426 Andheri (E) Andheri - Kurla Road, Mumbai - 400 059 India

Tel: +91 22 26323288 / 6325932

## Sri Rajalakshmi Commercial Kitchen Equipment

No.57, (old No. 30/1) Silver Jubilee Park Road Bangalore - 560 002

India

Tel: +91 (0)812 2222 1054/223 9738

Fax: +91 (0)812 2222 2047

## **United Engineering (Eastern) Corporation**

Shantiniketan Site No.2 & 3 (10th Floor) 8 Camac Street Kolkata, West Bengal 700017

India

Tel: +91 33-22823914, 22820157

Fax: +91 33-22823742



**Practical Action** Fruit juice processing

#### **Alvan Blanch**

United Kingdom (See above)

## **Israel Newton Limited**

Summerley Works All Alone Road Bradford West Yorkshire, BD10 8TT

United Kingdom

Tel: +44 (0)1274 612059 Fax: +44 (0)1274 612059

## Bottle filling and packaging equipment

## **H Erben Limited**

Lady Lane Hadleigh Suffolk IP7 6AS

United Kingdom

Tel: +44 (0)1473 823011 Fax: +44 (0)1473 828252 Website: http://www.erben.co.uk

## **Sussex and Berkshire Machinery Company PLC**

Blacknest Alton, Hants GU34 4PX United Kingdom

Tel: + 44 (0)1420 22669 Fax: + 44 (0)1420 22687 E-mail: technical@sabplc.uk Website: http://www.sabplc.co.uk/

## **Acufil Machines**

S. F. No. 120/2, Kalapatty Post Office

Coimbatore - 641 035 Tamil Nadu, India

Tel: +91 422 2666108/2669909

Fax: +91 422 2666255

Email: acufilmachines@yahoo.co.in,

acufilmachines@hotmail.com

http://www.indiamart.com/acufilmachines/#pro

## **Autopack Machines Pvt Ltd**

101-C Poonam Cambers A Wing, 1st Floor Dr Annie Besant Road, Worli Mumbai 400018

India

Tel: +91 22 2493 4406/2497 4800/2492 4806

Fax: +91 22 2496 4926

E-mail: autopack@bom3.vsml.net.in www.autopackmachines.com

#### **APV Baker Limited**

Manor Drive Paston Parkway Peterborough Cambridgeshire, PE4 7AP United Kingdom

Tel: +44 (0)1733 283000 Fax: +44 (0)1733 283005

#### T Giusti and Son Limited

Rixon Road, Finedon Road Industrial Estate Wellingborough,

Northamptonshire, NN8 4BA

United Kingdom

Tel: + 44 (0)1933 229933 Fax: +44 (0)1933 272363 Website: www.giusti.co.uk

## **Bombay Engineering Industry**

R NO 6 (Extn) Sevantibai Bhavan Chimatpada Marol Naka Andheri (East) Mumbai 400059 India

Tel: +91 22 2836 9368/2821 5795

Fax: +91 22 2413 5828

## **Eastend Engineering Company**

India (See above)

## **Gardners Corporation**

India (see above)

## **Gurdeep Packaging Machines**

Harichand Mill compound LBS Marg, Vikhroli Mumbai 400 079 India

Tel: +91 22 2578 3521/577 5846/579 5982

Fax: +91 22 2577 2846

## MMM Buxabhoy & Co

140 Sarang Street 1st Floor, Near Crawford Market Mumbai, India

Tel: +91 22 2344 2902 Fax: +91 22 2345 2532

yusufs@vsnl.com; mmmb@vsnl.com;

yusuf@mmmb.in

## **Narangs Corporation**

India (see above)

## **Orbit Equipments Pvt Ltd**

175 - B, Plassy Lane Bowenpally

Secunderabad - 500011, Andhra Pradesh

India

Tel: +91 40 32504222 Fax: +91 40 27742638

Website: http://www.orbitequipments.com







## **Pharmaco Machines**

Unit No. 4, S.No.25 A Opp Savali Dhaba, Nr.Indo-Max Nanded Phata, Off Sinhagad Rd. Pune – 411041, India

Tel: +91 20 65706009 Fax: +91 20 24393377

## **Rank and Company**

A-p6/3, Wazirpur Industrial Estate

Delhi – 110 052

India

Tel: +91 11 27376101 Fax: +91 11 7234126 Rank@poboxes.com

#### Mark Industries (Pvt) Ltd

Bangladesh (See above)

#### **Alfa Technology Transfer Centre**

301 Cach Mang Thang 8 Tan Binh District Ho Chi Minh City Vietnam

Tel: +84 8 9700868 Fax: +84 8 8640252

## Refractometers

The refractometer is used to measure the sugar content.

## Bellingham + Stanley Ltd.

Longfield Road, North Farm Industrial Estate Tunbridge Wells, Kent TN2 3EY

United Kingdom
Tel: +44 1892 500400
Fax: +44 1892 543115
E-mail: sales@bs-ltd.com
Website: http://www.bs-ltd.com

## Fisher Scientific UK Ltd

Bishop Meadow Road Loughborough LE11 5RG UK

Tel: +44 1509 231166 Fax: +44 1509 231893 Email: fisher@fisher.co.uk Web: www.fisher.co.uk

## References and further reading

Practical Action Technical Briefs:

Mixed fruit juice manufacture

Lime juice Lime cordial

Nas naran lime juice Passion fruit juice

Liquids filling and packaging

Small-scale processing of ready to drink pineapple juice. Food Chain No 27 Principles and practices of small and medium-scale fruit juice processing. FAO Agricultural Services Bulletin 146, Food and Agriculture Organization of the United Nations (FAO), Rome (2001).

## Technology and Equipment Development Centre (LIDUTA)

360 Bis Ben Van Don St District 4 Ho Chi Minh City

Vietnam Tel: +84 8 9400906 Fax: +84 8 9400906

## **Banyong Engineering**

94 Moo 4 Sukhaphibaon No 2 Rd Industrial Estate Bangchan Bankapi Thailand

Tel: +66 2 5179215-9

#### John Kojo Arthur

University of Science and Technology Kumasi Ghana

## Alvan Blanch

UK (see above)



## **Gardners Corporation**

India (see above)

## **International Ripening Company**

1185 Pnieridge Road Norfoplk Virginia 23502-2095 USA

Tel: +1 757 855 3094 Fax: +1 757 855 4155 Email: info@QAsupplies.com Web: www.qasupplies.com



## Appendix – The Pearson Square

The Pearson Square is a method that processors can use to calculate the amounts of **two** components that should be mixed together to give a final known concentration.

For example, it can be used to calculate the amounts of fruit pulp and sugar syrup to make a fruit drink. The method can only be used for blending two components. When more than two components are involved, it becomes more complex.

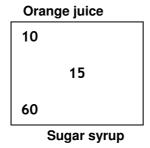
## **Example of how to use the Pearson Square**

You wish to produce a sweetened fruit juice with a final sugar content of 15%. You use orange juice (that contains 10% sugar), mixed with a 60% sugar syrup (that contains 60% sugar).

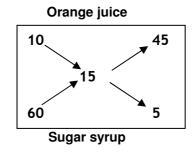
1. Draw a rectangle and label the two horizontal lines with the names of the two products to be blended (fruit juice and sugar syrup)



2. Enter the sugar composition of each product in the rectangle as shown below and put the desired final concentration of sugar in the centre of the box:



3. Mix the two components by crossing diagonally through the centre of the rectangle.



4. Following the arrows, subtract the smaller number from the larger one to give two new numbers (45 and 5) in the opposite corners of the rectangle. These numbers (45% orange juice and 5% sugar syrup) are the amounts that need to be mixed to give a fruit drink with a final sugar concentration of 15%.



**Practical Action** 

The Schumacher Centre for Technology and Development

Bourton-on-Dunsmore

Rugby, Warwickshire, CV23 9QZ

United Kingdom

Tel: +44 (0)1926 634400 Fax: +44 (0)1926 634401

E-mail: <u>inforserv@practicalaction.org.uk</u> Website: <u>http://www.practicalaction.org/</u>

This document was produced by Dr. S Azam Ali for Practical Action in March 2008. Dr. S Azam-Ali is a consultant in food processing and nutrition with over 15 years experience of working with small-scale processors in developing countries.



